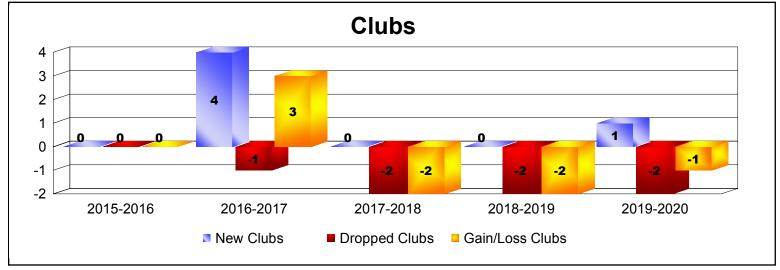
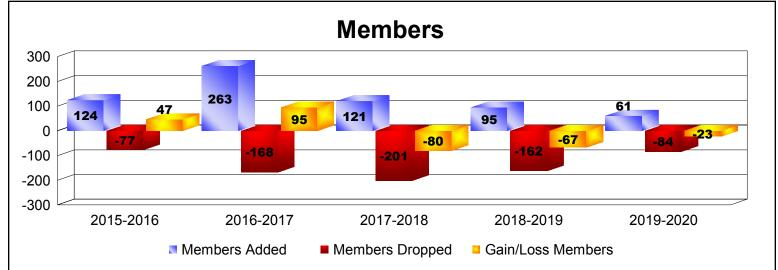
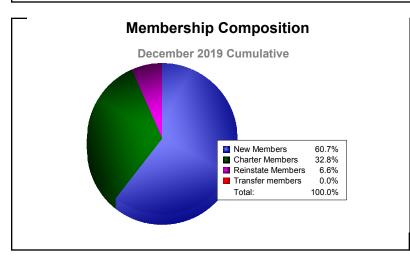
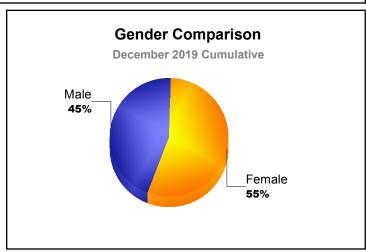
District T 1 As of December 2019 Cumulative

Year	New Clubs	Dropped Clubs	Gain/ Loss Clubs	New Members	Charter Members	Reinstate Members	Transfer Members	Total Member Added	Total Members Dropped	Gain/ Loss Members
2015-2016	0	0	0	120	0	1	3	124	-77	47
2016-2017	4	-1	3	143	107	6	7	263	-168	95
2017-2018	0	-2	-2	83	2	21	15	121	-201	-80
2018-2019	0	-2	-2	82	2	6	5	95	-162	-67
2019-2020	1	-2	-1	37	20	4	0	61	-84	-23
Average	1	-1	0	93	26	8	6	133	-138	-6









MBR0065 Page 1 of 1 1/6/2020 4:35:57AM